

Manse Cat Monthly: Musings from Pastor Leia / her cat

So...um...I accidentally dyed my cat pink.

Yes, I know,
I have previously
threatened to give her a
colorful pedicure, and
yes, to be fair,
I did recently bleach half
of my own hair and dye
it bright purple.

But dyeing the cat was an ACCIDENT.

For many many years, one of my favorite parts of Christmas morning was balling up wrapping paper to throw either at my brothers or at the family poodle, who would very excitedly tear the paper to shreds. Despite my grandmother's best efforts, no one put their wrapping paper in the box she'd put in the living room for that very reason.

Obviously, Gingersnap is not a dog (we all have our personal failings, I suppose), but since she's a fan of crinkly paper, I figured that I might be able to continue this tradition with her. She doesn't really shred the wrapping paper, but she does like to bat at it and/or curl up on it for a nap.

She really likes to switch up where she sleeps. One night, she'll be on one of her beds in front of the heater grate, the next she'll be on the couch, or on a chair, or on a magazine that she's knocked off the coffee table for reasons known only to herself, or in her tunnel, or in her ottoman, or in a box. Almost every night since Christmas, though, I've found her sleeping happily in a box of discarded wrapping paper.

There was nothing unusual about this, at first. Just a cat in a box, pretty standard stuff. But a week or so after Christmas, I received a few late gifts wrapped in red paper, and obviously added the discarded paper to her festive little nest.

The next day, when she got up to stretch, I saw a flash of color. Her feet were pink. The backs of her legs were dark pink. Even her tummy was a light shade of pink. (Also, there was glitter on her nose.) I guess that prolonged contact of her warm little body with the red paper had resulted in some color transfer.

Oops.

I tried getting it off with a pet wipe, which only resulted in an annoyed cat. Next, I confiscated the red paper, which only annoyed her more. She disappeared in a huff. Very disappointingly, her annoyance prevented me from getting any pictures 01/07/2021

Volume 1, Issue 38

NSIDE THIS ISSUE:	
Pastor Message	1-2
Happening This Week	3
Family Fold	4
Recipes	5

SPECIAL POINTS OF INTEREST:

- Family Fold
- Happening This Week
- Recipe

Pastor Leia Continued

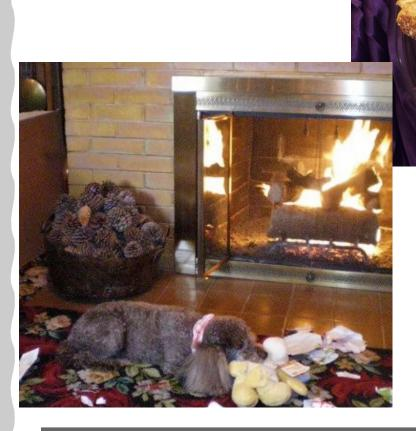
of her pink "socks."

2021 is already shaping up to be an interesting year. I only hope that we might be able to spend more of it together than we were able to meet in 2020.

May the vaccine deployments be a success, may our communities find ways to thrive, may we continue to support each other in hard times, and may our socks stay white in this new year.









Happening This Week



Tuesday, January 12, 8pm: Bible study on Facebook Live

Wednesday, January 13, 8pm: evening prayer service on Facebook Live


Thursday, January 14, 5pm: virtual fellowship on zoom

https://peoplespresbyterian.org/events/virtual-cocktail-hour-2021-01-14/

Sunday, January 17, 10am: worship on Facebook Live followed by virtual fellowship on zoom https://peoplespresbyterian.org/events/virtual-coffee-hour-2021-01-17/

Family Fold








Reese Rupert: pictured above, back row, first on the right

Reese Rupert just finished playing softball in Florida last week at the USSSA All American games.

Her Great Lakes team - girls from Michigan, Ohio Indiana and Illinois - finished in third place. Their record was 4-1-1.





Ethan and Libby, the Barney grand-twins play Christmas Bingo!

Recipe Corner

The following is the recipe for Steve's Mom's sugar cookies. They are a family tradition and they are now known as, "Barney Cookies". Whenever I'd bring in a batch to school when I was teaching, folks would flock to the Teacher's Lounge at their break time to grab a cookie. Grandma Barney's cookies became "famous" at Paddock and Symons elementary Schools!!

Dorothy Barney's sugar Cookies:


- -3/4 cup shortening (part butter)
- -1 cup sugar
- -2 eggs
- -1 tsp. Vanilla
- -2 1/2 cups flour
- -1 tsp. Baking powder
- -1 tsp. Salt


Mix shortening, sugar, eggs, vanilla thoroughly. Stir in flour, baking powder and salt, blend in. Chill at least 1 hour.

Heat oven to 400 degrees. Roll dough to 1/8" thick on lightly floured board. Cut out with your favorite Christmas cookie cutters, place on un-greased sheet and bake 8 minutes or until cookies are golden. Makes about 4 dz. Frost with your favorite buttercream icing and sprinkles.

Sue Barney







Peoples Presbyterian Church

210 Smith Street Milan, MI 48160

Pastor: The Reverend Leia Rose Battaglia

Phone: (734) 439-1922

Church Email: ppcoffice@peoplespresbyterian.org Pastor's Email: ppcpastor@peoplespresbyterian.org

Website: www.peoplespresbyterian.org

Worship:

Streamed Weekly on Facebook Live at 10:00 am every Sunday

Prayer Service:

Streamed Live each Wednesday on Facebook Live at 8:00 pm